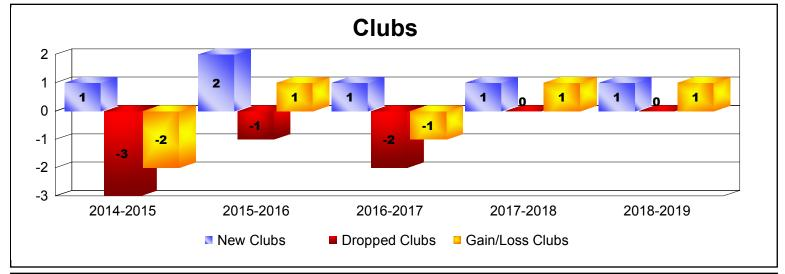
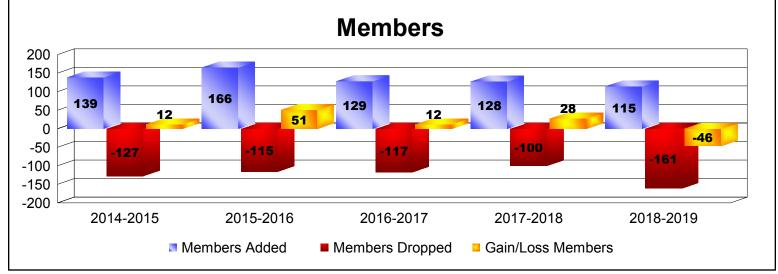
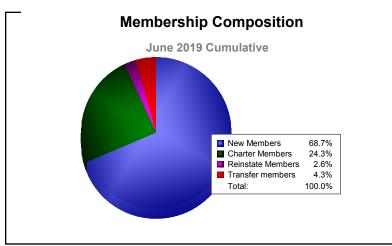
District 118 E

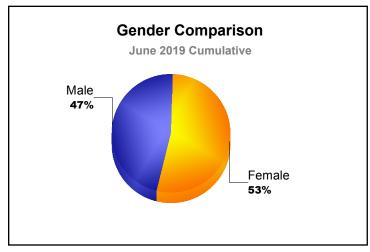
As of June 2019 Cumulative

| Year | New Clubs | Dropped Clubs | Gain/ Loss Clubs | New Members | Charter Members | Reinstate Members | Transfer Members | Total Member Added | Total Members Dropped | Gain/ Loss Members |
|-----------|--------------|------------------|------------------------|----------------|--------------------|----------------------|---------------------|--------------------------|-----------------------------|--------------------------|
| 2014-2015 | 1 | -3 | -2 | 96 | 29 | 5 | 9 | 139 | -127 | 12 |
| 2015-2016 | 2 | -1 | 1 | 99 | 56 | 8 | 3 | 166 | -115 | 51 |
| 2016-2017 | 1 | -2 | -1 | 91 | 31 | 0 | 7 | 129 | -117 | 12 |
| 2017-2018 | 1 | 0 | 1 | 92 | 31 | 0 | 5 | 128 | -100 | 28 |
| 2018-2019 | 1 | 0 | 1 | 79 | 28 | 3 | 5 | 115 | -161 | -46 |
| Average | 1 | -1 | 0 | 91 | 35 | 3 | 6 | 135 | -124 | 11 |









MBR0065 Page 1 of 1 10/3/2019 3:12:02PM